



CRIMSON & SPARKLE









DREAM IT: If you simply can't imagine your Christmas tree without that luscious red that brings to mind cranberries and Santa suits, you'll be relieved to know that this is one holiday colour that no amount of trendiness will ever take away.

DESIGN IT: Give your tree a modern touch, like this one in Meade Design's studio, by layering on the reds, from carmine to scarlet, and playing with textures: shimmery ornaments, velvety retro reindeer, and translucent glass. Then bring on the metal, big time, because this is the season to really shine with bronze, silver, and gold. Your tree will absolutely glow.




#### SEAFOAM & FROST



DREAM IT: Green is the ultimate holiday hue, but nothing says you have to stick with fir green or cedar. Bring contemporary flair to your colour scheme by combining seafoam green and turquoise.

DESIGN IT: Seafoam green really pops when paired with turquoise and metallics (yes, you can mix your silvers and golds). For the best effects, choose metallic ornaments in several different textures, from shiny and smooth to shimmery and frosty, and in a variety of sizes.







we sell special homes...yours.

1286 Fairfield Road | 250.385.2033 | www.NewportRealty.com

## GNS. A leading IB World School.

100% 1 100% 2 18% higher <sup>3</sup>

- The percentage of our IB Diploma Candidates who receive an IB Diploma
- The percentage of our 2014 graduating class pursuing IB coursework
- Our most recent IB Diploma group finished 18% higher than the worldwide IB Diploma average
- Top co-ed school in BC, according to the Fraser Institute's 2012 Report Card



Do your best through truth and courage





250.370.6801 • w3w.mygns.ca

**COLOUR** & JOY DREAM IT: If you love colour so much you just want to go multi, there's nothing to stop you. Think Dr. Seuss colours or bowls of salt water taffy. For a sophisticated look opt for jewel tones like amethyst, emerald, pink diamond, amber, sapphire, and ruby. DESIGN IT: The trick to working with multicolours is restraint. Choose three or four colours that go well with each other and be cautious about going too wild with the shapes of your decorations. For example, if you have multiple colours and ornaments that include round, square, oblong, and star-shaped, you may end up with a tree that just looks messy. For some fun choosing colours, look to colour theory and play with your ideas on a colour wheel. Another tip: choosing a neutral such as pewter for one of your "colours" tends to make the other colours pop while adding a grounding element to your scheme.









### PEACOCK & PEARL




DREAM IT: There's holiday warmth and then there's holiday cool. Think of outdoor ice-skating, frost dustings on the trees, and that poetic blue light that defines our days as solstice arrives.

DESIGN IT: For charismatic "cool" effects, choose a vibrant royal or peacock blue and combine it with a warmer teal for the perfect balance of temperatures. Any shade of blue is spectacular with pearlized ornaments or treewrapping ribbons with a hint of pearl shimmer.





# Eagle Feather Gallery

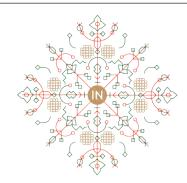


The beauty and spirit of contemporary and traditional Canadian indigenous art.

CARVINGS • JEWELLERY • GRAPHICS

Custom orders for that perfect gift

904 Gordon Street • Tel: 250.388.4330 www.eaglefeathergallery.com



#### INTELLIGENT NUTRIENTS.

Now available at The Spa Magnolia, where luxury meets organic health and beauty.

Give intelligent gifts this holiday season.





625 Courtney Street 250.920.7721 www.spamagnolia.com







**SNEAK PEEK:** When curiosity gives way to active nosiness — and waiting even one more second is agony. **NICE PEEK:** When you shake, poke, or sniff, but don't dare look inside. **NAUGHTY PEEK:** When you're past the point of all restraint and you actually break the gift-wrap barrier. **POST-PEEK:** When you feel so guilty as everyone watches you open your "surprise" present that you actually eat a whole plate of shortbread with coloured sugar on top.